







The smooth modern lines of the MODE accessory plate will fit easily into traditional and contemporary designs alike.

MODE 45A Cooker Switches and socket outlets are designed to fit effortlessly with the range, with simple installation to enhance the décor of any area.

Scolmore International Ltd, 1 Scolmore Park, Landsberg, Lichfield Road Ind. Estate, Tamworth, Staffordshire, B79 7XBTelephone: 01827 63454Facsimile: 01827 63362E-mail: sales@scolmore.com, technical@scolmore.comWebsite: www.scolmore.com






Product Range	
45A Plate Switches (F	Red Rockers)
CMA200	45A 1 Gang Single Cooker Switch
CMA201	45A 1 Gang Single Cooker Switch with Neon
CMA202	45A 2 Gang Single Cooker Switch
CMA203	45A 2 Gang Single Cooker Switch with Neon
CMA204	45A Cooker Switch with 13A Switched Socket
CMA205	45A Cooker Switch with 13A Switched Socket & Neons



CMA200







CMA202

CMA203



Errors & Omissions excluded. Specification is subject to change without notice.

CMA204

V1.0

Scolmore International Ltd, 1 Scolmore Park, Landsberg, Lichfield Road Ind. Estate, Tamworth, Staffordshire, B79 7XB Telephone: 01827 63454

E-mail: sales@scolmore.com, technical@scolmore.com

OFF

ON

COOKER

OFF

ON

SOCKET





Product Range		
45A Plate Switches (V	45A Plate Switches (White Rockers)	
CMA500	45A 1 Gang Single Cooker Switch	
CMA501	45A 1 Gang Single Cooker Switch with Neon	
CMA502	45A 2 Gang Single Cooker Switch	
CMA503	45A 2 Gang Single Cooker Switch with Neon	
CMA504	45A Cooker Switch with 13A Switched Socket	
CMA505	45A Cooker Switch with 13A Switched Socket & Neons	



CMA500

6

CMA504



0

OFF

ON

1






CMA502

CMA503





Errors & Omissions excluded. Specification is subject to change without notice.

V1.0

Scolmore International Ltd, 1 Scolmore Park, Landsberg, Lichfield Road Ind. Estate, Tamworth, Staffordshire, B79 7XB Telephone: 01827 63454 Facsimile: 01827 63362

E-mail: sales@scolmore.com, technical@scolmore.com

Website: www.scolmore.com

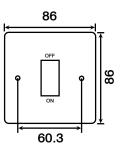


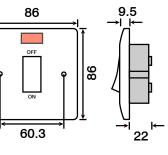


Product Dimensional Drawings (mm)

CMA200, CMA500

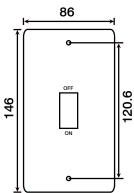
CMA201, CMA501

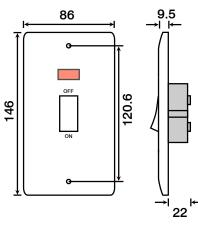






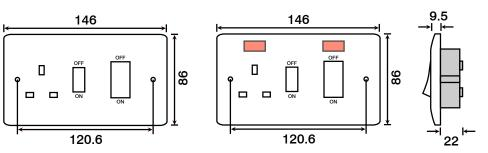
CMA203, CMA503





CMA204, CMA504





Errors & Omissions excluded. Specification is subject to change without notice.

V1.0

Scolmore International Ltd, 1 Scolmore Park, Landsberg, Lichfield Road Ind. Estate, Tamworth, Staffordshire, B79 7XB

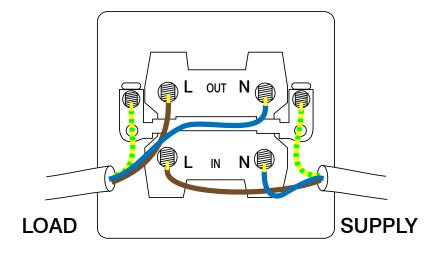
Telephone: 01827 63454 **E-mail:** sales@scolmore.com, technical@scolmore.com



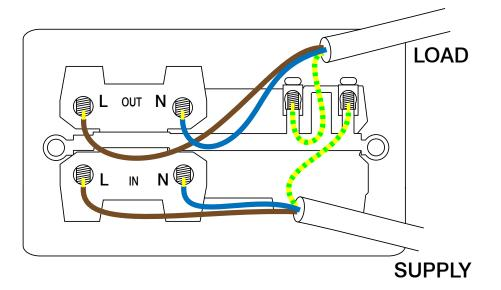


Wiring Diagrams

45A Cooker Switch



45A Cooker Switch with Socket



Errors & Omissions excluded. Specification is subject to change without notice.

Scolmore International Ltd, 1 Scolmore Park, Landsberg, Lichfield Road Ind. Estate, Tamworth, Staffordshire, B79 7XB

Telephone: 01827 63454 **E-mail:** sales@scolmore.com, technical@scolmore.com





Technical Specification	
45A Cooker Switches & Socket O	utlets
Material Composition	Front Plate, Rocker Switch & Rear Housing: Urea
	Terminals: Brass, Terminal Screws: Steel & Yellow Passivated
	Internal Mechanism: Formed Press Brass
	Silver "on-lay" Copper / Brass Contacts
Voltage	240V~ 50Hz
Current Rating	45A
Terminal Size	6mm ø
Torque Value	2.5Nm
Cable Size	4 x 4mm ² , 3 x 6mm ² or 1 x 10mm ²
Double Pole	Yes
Twin Earth	Yes
Back Box Depth	35mm - 47mm
Warranty	20 Years
Anti Microbial Certified	Yes
IP Rating	IP20
Operational Temperature	-5° to +40°C
Standards	The Low Voltage Directive 2006/95/EC, Modified ISO 22196
	EN 60669-1:1999 + A1:2002 + A2:2008 (BS EN 60669-1:2000)
	BS 4177:1992
	BS 1363-2:1995 + A4 : 2012 (Socket Outlet)

Additional Information

Ensure that the mains supply is isolated before commencing installation and refer to the circuit diagram with the relevant product.

Bare earth cables must always be covered with appropriate sleeving and wired to the earth terminal.

All white moulded accessories are manufactured using Urea Formaldehyde, which has similar inherent properties to antimicrobial additives that inhibit the growth of infectious diseases. All products were independently tested and achieved a 99.9% kill rate across all four types of the strains of bacteria - MRSA, E-Coli, Salmonella, and Klebsiella Pneumoniae.

Errors & Omissions excluded. Specification is subject to change without notice.

V1.0

Scolmore International Ltd, 1 Scolmore Park, Landsberg, Lichfield Road Ind. Estate, Tamworth, Staffordshire, B79 7XB

Telephone: 01827 63454 **E-mail:** sales@scolmore.com, technical@scolmore.com



Scolmore International Ltd 1 Scolmore Park: Landsberg Lichfield Road Industrial Estate Tamworth, Staffordshire B79 7XB

t: 01827 63454 f: 01827 63362 e: sales@scolmore.com w: www.scolmore.com

CLÍCK[®] MODE

DECLARATION OF CONFORMITY

- Issuer Name
 Issuer Address
 Scolmore International Limited
 Issuer Address
 Scolmore Park, Landsberg, Lichfield Road Industrial Estate, Tamworth, Staffordshire, B79 7XB
 Object(s) of Declaration a. Group b. Model No.
 Mode Range 45A Switches & 45A Cooker Control Units CMA200, CMA201, CMA202, CMA203, CMA204, CMA205, CMA500, CMA501, CMA502, CMA503, CMA504, CMA505
- 4. The object of the declaration described above is in conformity with the requirements of the following Legislations:

Document No 2006/95/EC

Title Low Voltage Directive

5. All products contained within the aforementioned comply with the relevant standards and requirements listed below.

BS EN 60669-1 : 1999 + A1 : 2002 + A2 : 2008 (BS EN 60669-1 : 2000) BS 4177: 1992 + AMD 1:1993, 2:1997, 3:2004, 4 : 2007 BS 1363-2 : 1995 + A4 : 2012

6. I hereby declare that the equipment named above has been designed to comply with the relevant sections of the above referenced specifications. The unit complies with all applicable Essential Requirements of the Directives.

In conjunction with the above all manufacture and process controls are in accordance with ISO 9001:2008

Signed, for and on behalf of: Scolmore International Limited

8Katto

CE13

